Washington Elementary School (ID: 1049)

### Validation Notes for the Report Card (RC) At-A-Glance Report

\*\*For detailed information on changes to this report during the validation window, please see the "Validation Notes for the latest Report Card Accountability Details and At-A-Glance Report" document under the Report Card Instructions.

This is an updated preview of the school and district At-A-Glance Reports. Please do not duplicate or distribute.

There are three report types available in English: Elementary/Middle, High School, and District.

What's new this year? Required Vaccinations data will be replaced with Mobile Student rates on the District At-A-Glance Reports. Required Vaccinations data are still included on all school At-A-Glance Reports.

Science achievement data are removed from the Elementary/Middle At-A-Glance Reports due to the transition to a new Science Assessment in 2018-19 for which results will not be available until after the public release of the At-A-Glance Reports. ODE anticipates returning Science to the Elementary/Middle School At-A-Glance Reports in 2019-20.

ODE will include College Going rates on the high school reports.

Non-Binary students are added to the list of student group disaggregations (a total of 15 student groups are now available).

Individual Student Progress data are added for the Ever English Learner, Migrant, Talented and Gifted, Female, Male, and Non-Binary student groups on the Elementary/Middle and District At-A-Glance Reports.

On-Time Graduation rates are not available for the Ever English Learner student group on the High School At-A-Glance Report this year. ODE anticipates returning this data element to the High School At-A-Glance Report in 2019-20.

ODE will include Experienced Teacher percentages on all reports. Staff counts (rounded FTE) for Psychologists have been added new to the District At-A-Glance Reports. Staff FTE counts for Librarians are changed to only include Licensed Librarians, appearing on the District At-A-Glance Reports. ODE changed "New Principal in the last 3 years" to "Same Principal in the last 3 years" on the Elementary/Middle and High School At-A-Glance Reports.

ODE updated the suppression language from " \* Not enough students " to " \* < 10 students or data unavailable " in order to better communicate the total number of students whose data are being protected.



# **OREGON AT-A-GLANCE SCHOOL PROFILE** Washington Elementary School

PRINCIPAL: Aimee VanNice | GRADES: K-5 | 1205 SE Byers Ave, Pendleton 97801 | 541-966-5552




#### **Students We Serve**



#### DEMOGRAPHICS

American Indian/Alaska Native

Students		21%
Teachers		4%
Asian		
Students		0%
Teachers		0%
Black/African	American	
Students		<1%
Teachers		0%
Hispanic/Latir	סי	
Students		13%
Teachers		4%
Multiracial		
Students		10%
Teachers		0%
Native Hawaiian/Pacific Islander		
Students		<1%
Teachers		0%
White		
Students		55%
Teachers		92%

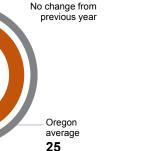


\*<10 students or data unavailable

# CLASS SIZE Median class size.

25

**School Environment** 



# their enrolled school days.

#### **Academic Progress**

#### INDIVIDUAL STUDENT PROGRESS

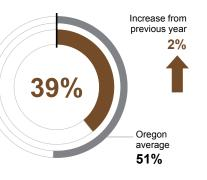
Year-to-year progress in English language arts and mathematics.



#### Academic Success

#### ENGLISH LANGUAGE ARTS

Students meeting state grade-level expectations.



#### School Goals

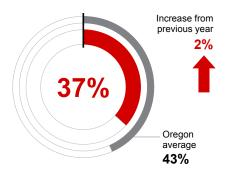
\*Information was not submitted for this section.

#### MATHEMATICS

Students meeting state grade-level expectations.

**REGULAR ATTENDERS** 

Students who attended more than 90% of



#### **State Goals**

The Oregon Department of Education is working in partnership with school districts and local communities to ensure a 90% on-time, four year graduation rate by 2025. To progress toward this goal, the state will prioritize efforts to improve attendance, invest in implementing culturally responsive practices, and promote continuous improvement to close opportunity and achievement gaps for historically and currently underserved students.

#### SCIENCE

Students meeting state grade-level expectations.



#### Safe & Welcoming Environment

\*Information was not submitted for this section.



Outcomes

American Indian/Alaska Native

Black/African American

Free/Reduced Price Lunch

Ever English Learner

Talented and Gifted

Students with Disabilities

**About Our School** 

Hispanic/Latino

Multiracial

White

Female Male

Asian

Native Hawaiian/Pacific Islander <10 students or data unavailable

# **OREGON AT-A-GLANCE SCHOOL PROFILE CONTINUED** Washington Elementary School

85%

86%

84%

85%

87%

PRINCIPAL: Aimee VanNice | GRADES: K-5 | 1205 SE Byers Ave, Pendleton 97801 | 541-966-5552

78%

81%

79%

80%

REGULAR

**ATTENDERS** 

<10 students or data unavailable

<10 students or data unavailable

Migrant <10 students or data unavailable

Non-Binary <10 students or data unavailable

<10 students or data unavailable

#### **Our Staff (rounded FTE)**









% Average teacher turnover rate

assistants




% of licensed teachers with more than 3 years of experience



# **EXTRACURRICULAR**

\*Information was not submitted for this

#### ENGLISH LANGUAGE ARTS



#### MATHEMATICS 22% <10 students or data unavailable <10 students or data unavailable 40% 42% <10 students or data unavailable 42% 28% <10 students or data unavailable 6% <10 students or data unavailable <10 students or data unavailable 36% 38% <10 students or data unavailable

2018-19

#### PARENT ENGAGEMENT

\*Information was not submitted for this section.

#### COMMUNITY ENGAGEMENT

\*Information was not submitted for this section.

