

OREGON AT-A-GLANCE DISTRICT PROFILE Pendleton SD 16

SUPERINTENDENT: Kevin Headings | 107 NW 10th St, Pendleton 97801 | 541-276-6711

2023-24

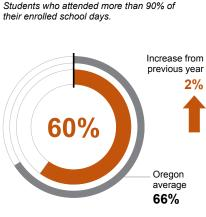
Students We Serve



DEMOGRAPHICS

America	an	Ind	ian/	Alaska	Native
•••••	• • • •	••••	• • • •	• • • • • • • • • • •	•••••
~					

Students		11%	
Teachers		2%	
Asian			
Students		1%	
Teachers		1%	
Black/African A	merican		
Students		1%	
Teachers		0%	
Hispanic/Latino)		
Students		15%	
Teachers		1%	
Multiracial			
Students		9%	
Teachers		2%	
Native Hawaiia	n/Pacific Islande	er	
Students		<1%	
Teachers		0%	
White			
Students		63%	
Teachers		95%	
7%		16	
Ever English Learners		Languages Spoken	
170/	120/	120/	
17%	13%	42%	



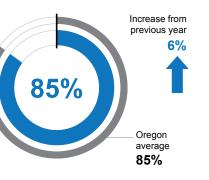
High School Success

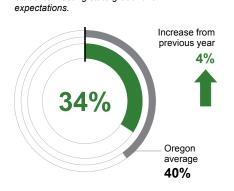
District Environment

REGULAR ATTENDERS

ON-TRACK TO GRADUATE

Students earning one-quarter of graduation credits in their 9th grade year.





ENGLISH LANGUAGE ARTS

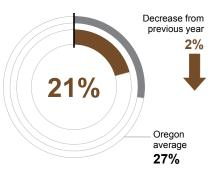
Students meeting state grade-level

Academic Success

Grade 3

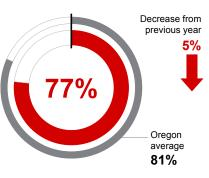
Grade 8 MATHEMATICS

Students meeting state grade-level expectations.



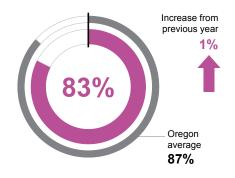
ON-TIME GRADUATION

Students earning a diploma within four years. Cohort includes students who were first-time ninth graders in 2019-20 graduating in **2022-23**.



FIVE-YEAR COMPLETION

Students earning a high school diploma or GED within five years. Cohort Includes students who were first-time ninth graders in 2018-19 finishing in **2022-23**.



District Goals

The Pendleton School District staff are committed to building and maintaining positive, nurturing relationships with our students and meeting their social, emotional and academic needs. We also have several goals from our Strategic Plan that we focus on in every building and every classroom. Goal #1 – Providing Instructional Excellence. Goal #2 – Being Responsive to The Needs of All Students.

50al #2 = Being Responsive to The Needs of All Students

Goal #3 - Promoting Innovative Instructional Practices

Goal #4 - Building the Pendleton School District Brand

State Goals

The Oregon Department of Education is collaborating with school districts and communities across the state to achieve a 90% on-time graduation rate by 2027. Grounded in the pillars of Academic Excellence, Belonging and Wellness, and Reimagined Accountability, ODE prioritizes evidence-based practices to boost early literacy, attendance, and student engagement. We are committed to closing opportunity and achievement gaps for marginalized students and securing long-term success for all of Oregon's learners by investing in culturally responsive practices, fostering inclusive environments and always driving for continuous improvement.

Mobile

Students

*<10 students or data unavailable

Students

Experiencing

Povertv

Students

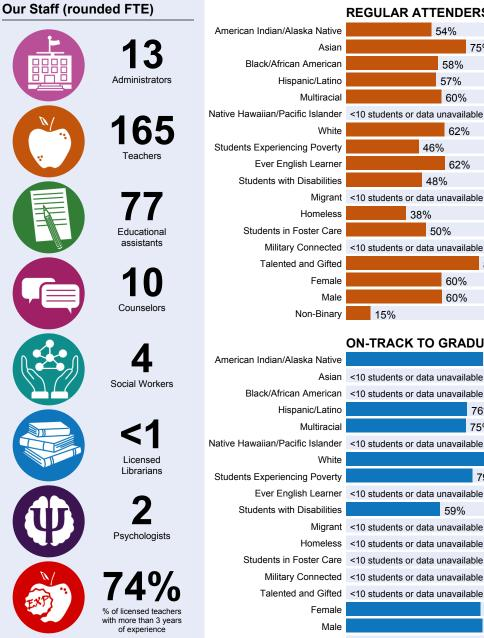
with

Disabilities

OREGON **DEPARTMENT OF** EDUCATIO Oregon achieves . . . together!

OREGON AT-A-GLANCE DISTRICT PROFILE CONTINUED Pendleton SD 16

Outcomes



	REGULAR ATTENDE	RS
erican Indian/Alaska Native	54%	
Asian	7	75%
Black/African American	58%	
Hispanic/Latino	57%	
Multiracial	60%	
e Hawaiian/Pacific Islander	<10 students or data unavailab	ole
White	62%	
lents Experiencing Poverty	46%	
Ever English Learner	62%	
Students with Disabilities	48%	
Migrant	<10 students or data unavailab	ole
Homeless	38%	
Students in Foster Care	50%	
Military Connected	<10 students or data unavailab	ole
Talented and Gifted		83%
Female	60%	
Male	60%	
Non-Binary	15%	
	ON-TRACK TO GRAD	UAIE
erican Indian/Alaska Native		
Asian	<10 students or data unavailab	
Black/African American	<10 students or data unavailat	
Hispanic/Latino		76%
Multiracial		′5%
e Hawaiian/Pacific Islander	<10 students or data unavailab	le
White		700/
lents Experiencing Poverty		79%
EVAL English Lagrnar	<10 students or data unavailab	

59%

84%

86%

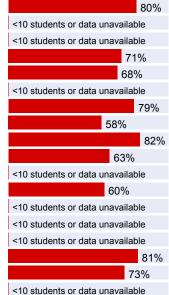
<10 students or data unavailable

Non-Binary <10 students or data unavailable

Male

Grade 3 ENGLISH LANGUAGE ARTS
14%
<10 students or data unavailable
<10 students or data unavailable
24%
37%
<10 students or data unavailable
39%
21%
15%
9%
<10 students or data unavailable
17%
<10 students or data unavailable
<10 students or data unavailable
<10 students or data unavailable
36%
32%
<10 students or data unavailable

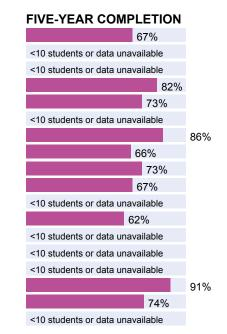
ON-TIME GRADUATION



Grade 8 MATHEMATICS
<5%
<10 students or data unavailable
<10 students or data unavailable
29%
19%
<10 students or data unavailable
24%
10%
<10 students or data unavailable
8%
<10 students or data unavailable
16%
25%

2023-24

<10 students or data unavailable



Data are suppressed to protect confidential student information.

Seismic Safety: http://www.oregongeology.org/sub/projects/rvs/activity-updates/status.html